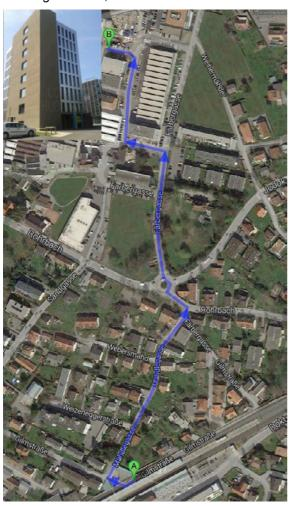
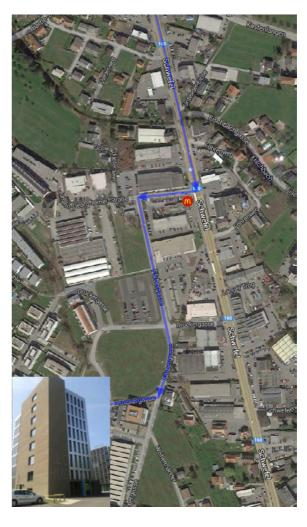


## **Travel Information**

Life Cycle Tower ONE, Färbergasse 17b, 6850 Dornbirn





#### **Directions from the train station Dornbirn:**

At the train station go through the undercrossing, take the footpath on the right, follow this road to the roundabout, at the roundabout take the 2<sup>nd</sup> exit. At the Rhomberg area take the doorway on the left and turn right to the large parking space. The Life Cycle Tower is then on the left side. Walking time 8 minutes.

#### **Direction form the motorway**

**Leave the Motorway A14 at exit 14 Dornbirn Nord**, at the roundabout take the first exit in Direction to Dornbirn. At the Mc Donalds restaurant turn right and then the first road left. In 300 m use the first doorway to enter the Rhomberg area. The Life Cycle Tower is the 2<sup>nd</sup> building on the left side.











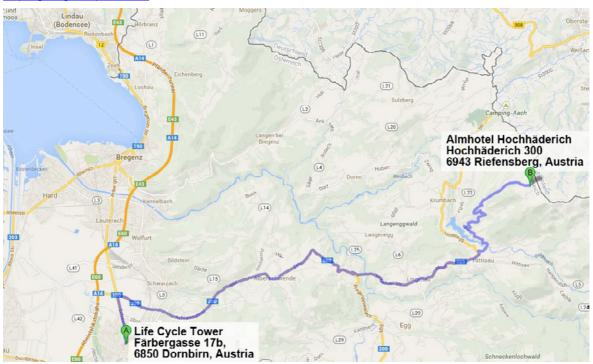


# **Travel to meeting Location:**

Almhotel Hochhäderich Hochhäderich 300, 6943 Riefensberg

If you are not using the shuttle bus from the Life Cycle Tower to the meeting location please find the "google map" for your orientation.

http://goo.gl/maps/Y6fKd

















# **Hiking Information**







If you would like to combine one of your discussion rounds with a hike you can find possibilities here.

### Circular walking tour toward the lake Hörmoos

Starting Point: Almhotel Hochhäderich

**Difficulty:** easy

**Duration:** 1,5 hours

Hike from the umbrella bar of the hotel on the well-paved trail. Over A small rise, you access to Hubertus House and the Alpine inn Hörmoos with a beautiful view to the Hörmoossee and the mountain chain Nagelfluh. Via Hochwies you go back to the starting point.

### Fantastic alpine high route in the alps of the Bregenzerwald

Starting Point: Almhotel Hochhäderich

**Difficulty:** middle **Duration:** 2,5 hours

Summary: Towards Hochwiesalpe (1.230 m) - alpine adventure trail - Alpe Moos (1.224 m) -

Alpe Kojen - Almhotel car park

This gentle ramble takes you along a wide, secure path right through the Kojental nature reserve, a natural upland moor. The alpine adventure path offers some variety: water drawing, barefoot trail, footbridge across the upland moor, information plaque on the "Smugglers' Trail". From the Alpstüble Moos, you can take a 3-minute detour to the "Stony Gate" natural monument.

#### More Information:

Bregenzerwald Tourismus GmbH

http://www.bregenzerwald.at













## Things not to forget

#### **Hiking Equipment**

The meeting location is situated in the mountains. Do not forget to bring your hiking shoes and enjoy a walk in marvellous landscape. A walk can be also a good method to create new ideas.

### **Swimming things**

The Almhotel Hochhäderich has a spa area and a indoor swimming pool. This could be a also a nice locations for some of your discussions.

Opening hours: AlmSpa: 14:00 – 19:30, Indoor Swimming Pool 08:00 – 22:00

#### Shuttle bus and parking

You can park either at the Life Cycle Tower in Dornbirn and use the shuttle bus to the Almhotel or you drive to the hotel directly with your car.

For those who already have arrived on Sunday we offer you a shuttle bus to the Life Cycle Tower in the morning. The bus will leave at 09:00 at the parking place of the Almhotel.

#### **Hotel Information**

You will receive detailed information about the hotel, opening hours, facilities, room locations, hiking possibilities directly at the reception at your check in.

http://www.alm-hotel.at/









